

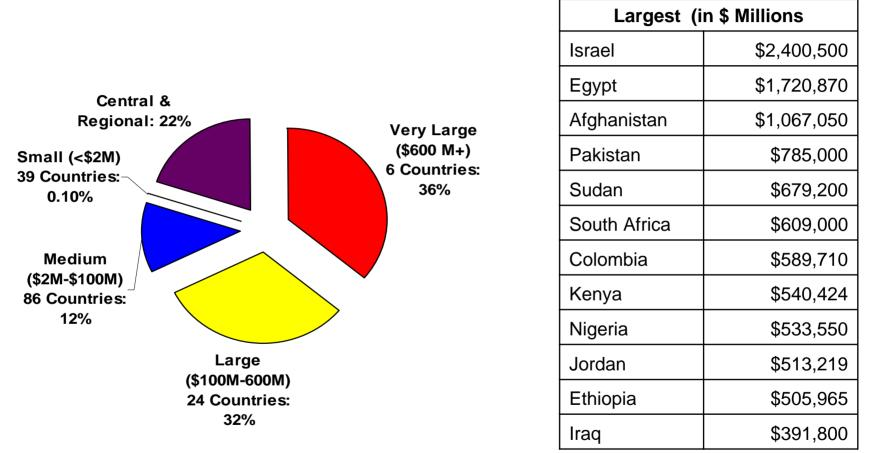
U.S. Foreign Assistance Fiscal Year 2008 CBJ Request

> including MCC disbursements



Office of the Director of U.S. Foreign Assistance February 2007

FY2008 Allocations by Country Program Size (including projected MCC disbursements)



Total # of Countries Receiving U.S. Foreign Assistance = 155

FY 2006 & FY 2008 Allocations (including MCC disbursements) % of Total by Country Category and Objective

Objective		FY 2006	F	Y 2008
Peace & Security	38%		33%	
Governing Justly & Democratically	7%		7%	
Investing in People	28%	51%	34%	57%
Economic Growth	16%	J	16%	
Humanitarian Assistance	11%		10%	
Total	100%		100%	

FY 2006 Assistance Allocations by % within Country Categories by Objective

FY 2006 Country Category by Objective, including MCC disbursments						
	Peace and Security	Governing Justly and Democratically	Investing in People	Economic Growth	Humantarian Assistance	
Rebuilding	40%	12%	15%	19%	15%	
Developing	39%	7%	30%	21%	3%	
Transforming	17%	7%	56%	19%	1%	
Sustaining	79%	3%	9%	9%	0%	
Restricted	45%	28%	17%	5%	5%	
Regional	13%	15%	25%	30%	17%	
Global	15%	4%	44%	9%	28%	

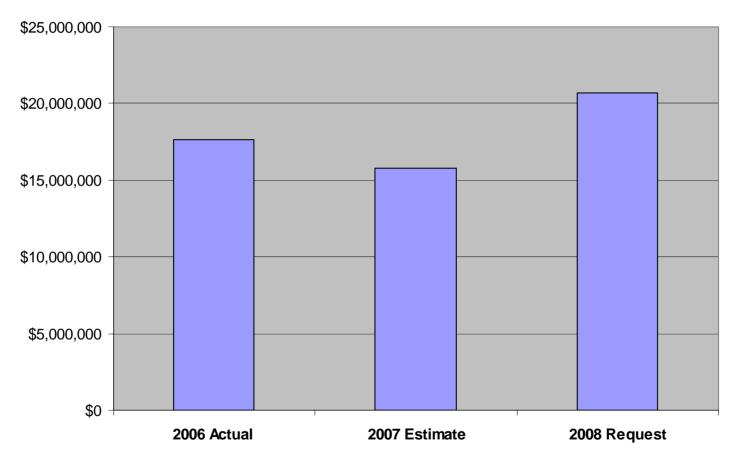
FY2008 Assistance Allocations by % within Country Categories by Objective

FY 2008 C	ountry Catego	ry by Objective, in	ncluding projec	ted MCC disbu	irsements
	Peace and Security	Governing Justly and Democratically	Investing in People	Economic Growth	Humantarian Assistance
Rebuilding	35%	18%	16%	20%	11%
Developing	32%	6%	44%	17%	1%
Transforming	7%	4%	49%	40%	0%
Sustaining	76%	1%	21%	1%	0%
Restricted	2%	63%	16%	8%	11%
Regional	13%	12%	36%	38%	1%
Global	16% Jenote assistar	3%	34%	7%	41%

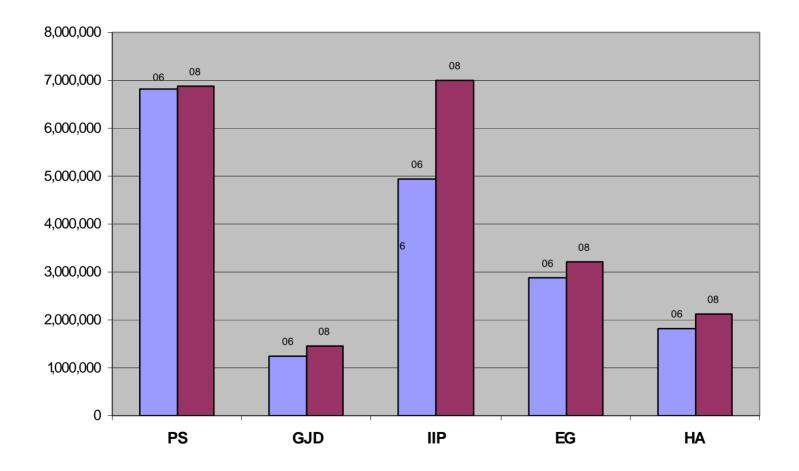
* Outlined cells denote assistance priorities

Total Foreign Assistance Levels 2006-2008

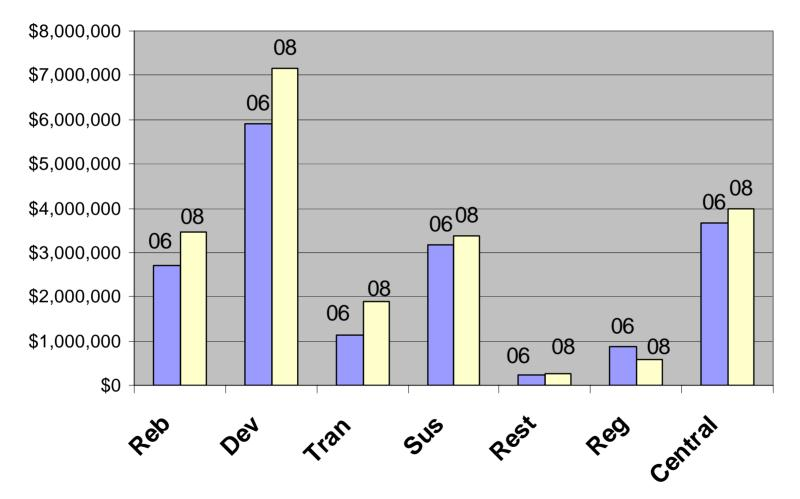
(In \$ Millions)



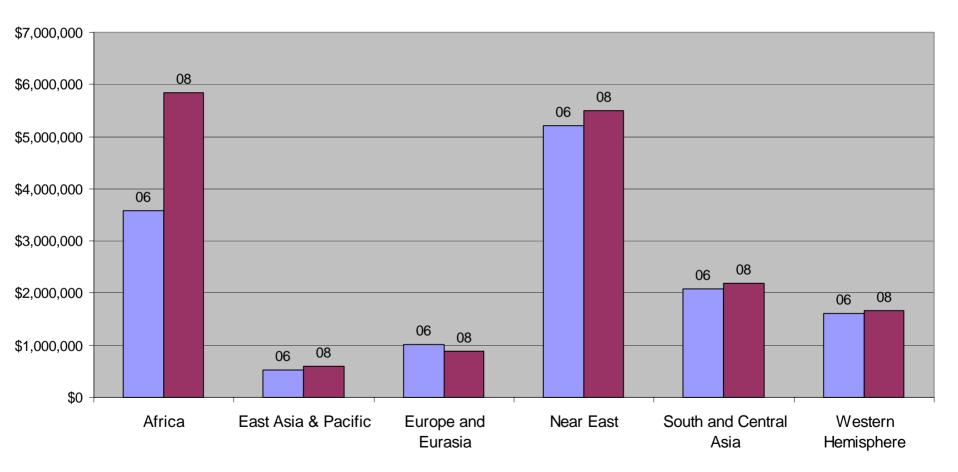
Allocations to Objectives by Year (In \$ Millions)



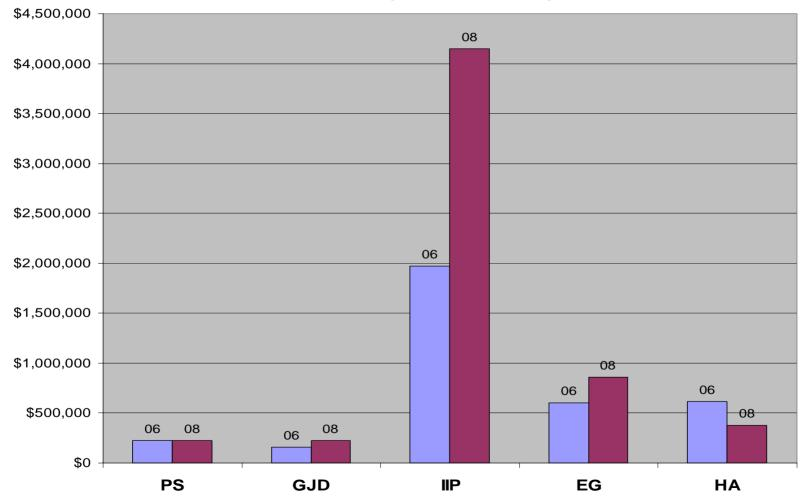
Allocations to Country Categories by Year (In \$ Millions)



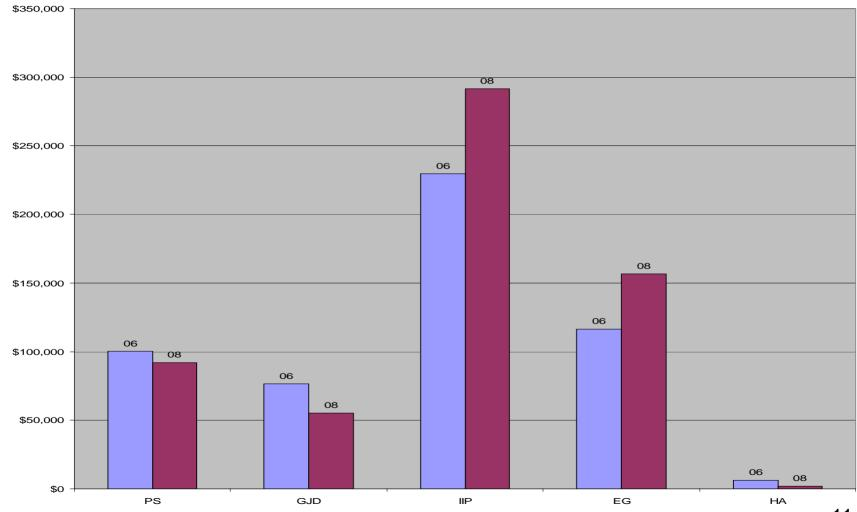
Allocations to Regions by Year (In \$ Millions)



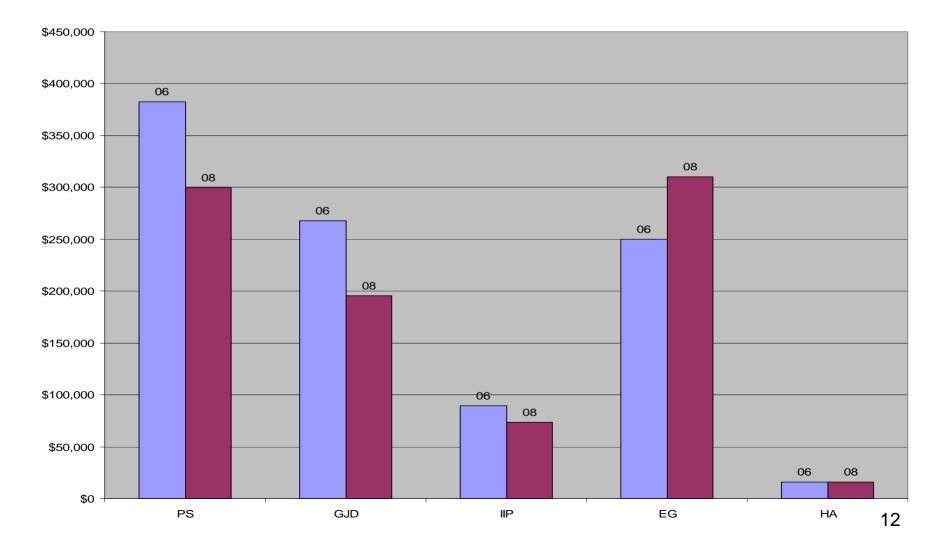
Allocations to Objectives by Year Africa Region (In \$ Millions)



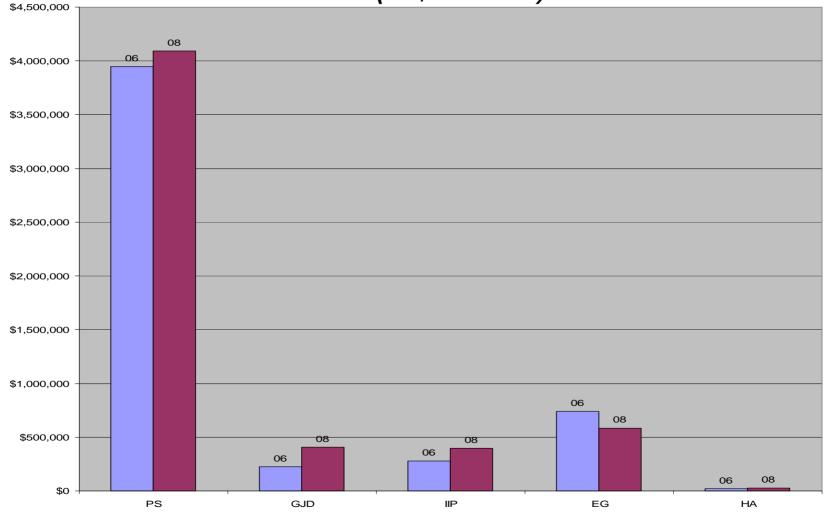
Allocations to Objectives by Year East Asia and Pacific (In \$ Millions)



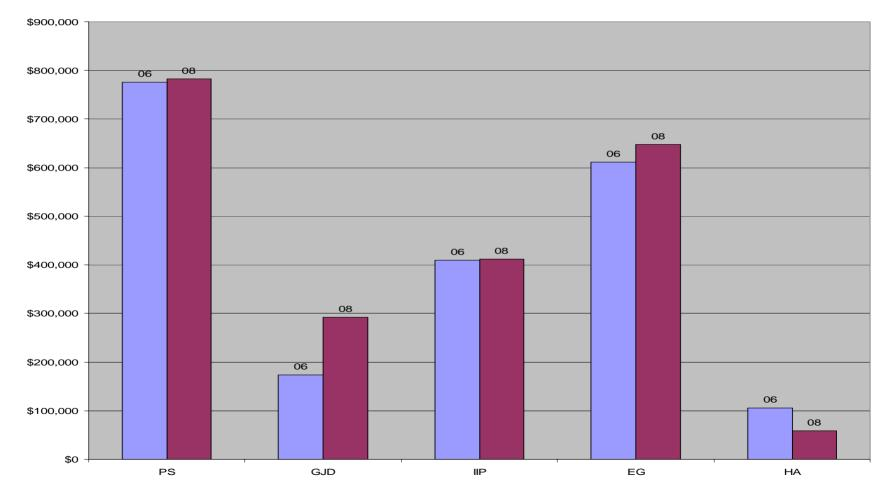
Allocations To Objectives by Year Europe and Eurasia (In \$ Millions)



Allocations to Objectives by Year Near East (In \$ Millions)



Allocations to Objectives by Year South and Central Asia (In \$ Millions)



Allocations to Objectives by Year Western Hemisphere

