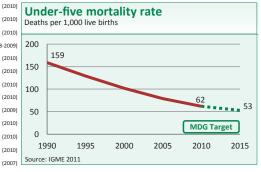
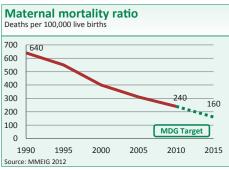
DEMOGRAPHICS

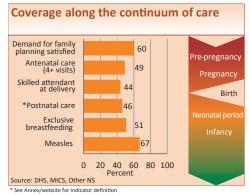
Total population (000) 20.714 Total under-five population (000) 3,305 Births (000) 732 Birth registration (%) 80 (2008-2009) Total under-five deaths (000) 44 Neonatal deaths: % of all under-5 deaths 37 Neonatal mortality rate (per 1000 live births) 22 Infant mortality rate (per 1000 live births) 43 Stillbirth rate (per 1000 total births) 21 Total maternal deaths 1,800 Lifetime risk of maternal death (1 in N) 81 Total fertility rate (per woman) 4.7 Adolescent birth rate (per 1000 women) 147

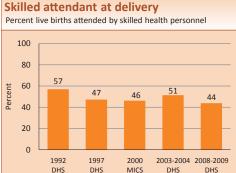


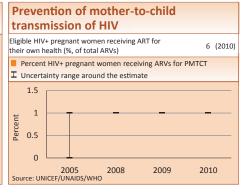


Note: MDG target calculated by Countdown to 2015

MATERNAL AND NEWBORN HEALTH





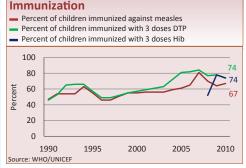


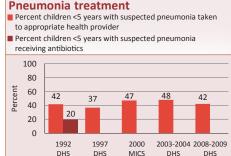
EQUITY

Socioeconomic inequities in coverage Household wealth quintile: Poorest 20% Richest 20% Demand for family Antenatal care Antenatal care 4+ visits Skilled birth attendant Early initiation of breastfeeding ITN use among children <5 yrs DTP3 Measles Vitamin A (past 6 months) ORT & continued Careseeking for pneumonia 0 10 20 30 40 50 60 70 80 90 100 DHS 2008-2009

Coverage levels are shown for the poorest 20% (red circles) and the richest 20% (orange circles). The longer the line between the two groups, the greater the inequality. These estimates may differ from other charts due to differences in data sources.

CHILD HEALTH





NUTRITION

Wasting prevalence (moderate and severe, %) Low birthweight incidence (moderate and severe, %)

15 (2003-2004) Early initiation of breastfeeding (within 1 hr of birth, %) 16 (2008-2009) Introduction of solid, semi-solid/soft foods (%) Vitamin A supplementation (two dose coverage, %)

DHS

72 (2008-2009) 86 (2008-2009) 95 (2010)

Underweight and stunting prevalence Percent children <5 years who are underweight

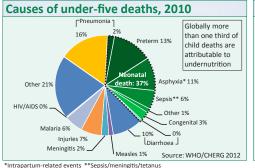
Percent children <5 years who are stunted 100 80 58 60 Percent 49 38 37 40 30 20 1993-1994 1995 1997 2003-2004 2008-2009 Other NS MICS DHS DHS DHS

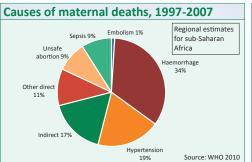
Note: Based on 2006 WHO reference population

Exclusive breastfeeding Percent infants <6 months exclusively breastfed 100 80 67 60 48 51 41 38 Per 40 20 0 1992 1997 2000 2003-2004 2008-2009

DHS

DEMOGRAPHICS

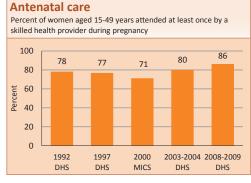




POLICIES

Maternity protection in accordance with Convention 183	No
Specific notification of maternal deaths	Yes
Midwifery personnel authorized to administer core set of life saving interventions	Yes
International Code of Marketing of Breastmilk Substitutes	Yes
Postnatal home visits in first week of life	Yes
Community treatment of pneumonia with antibiotics	Yes
Low osmolarity ORS and zinc for management of diarrhoea	Partial
Rotavirus vaccine	-
Pneumococcal vaccine	Partial

MATERNAL AND NEWBORN HEALTH

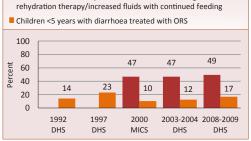


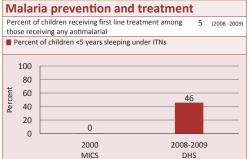
Demand for family planning satisfied (%)	60	(2008 -2009)
Antenatal care (4 or more visits, %)	49	(2008 -2009)
Malaria during pregnancy - intermittent preventive treatment (%)	6	(2008 -2009)
C-section rate (total, urban, rural; %) (Minimum target is 5% and maximum target is 15%)	2, 6, 1	(2008 -2009)
Neonatal tetanus vaccine (%)	76	(2010)
Postnatal visit for baby (within 2 days for all births, %)	-	
Postnatal visit for mother (within 2 days for all births, %)	46	(2008 -2009)
Women with low body mass index (<18.5 kg/m², %)	28	(2008 -2009)

SYSTEMS AND FINANCING

Costed national implementation plan(s) for maternal, newborn and child health available		Yes
Density of doctors, nurses and midwives (per 10,000 population)	4.8	(2007)
National availability of emergency obstetric care services (% of recommended minimum)	11	(2010)
Per capita total expenditure on health (Int\$)	65	(2010)
General government expenditure on health as % of total government expenditure (%)	15	(2010)
Out-of-pocket expenditure as % of total expenditure on health (%)	27	(2010)
Official development assistance to child health per child (US\$)	10	(2009)
Official development assistance to maternal and neonatal health per live birth (US\$)	17	(2009)

CHILD HEALTH





WATER AND SANITATION

Diarrhoeal disease treatment

■ Percent of children <5 years with diarrhoea receiving oral

